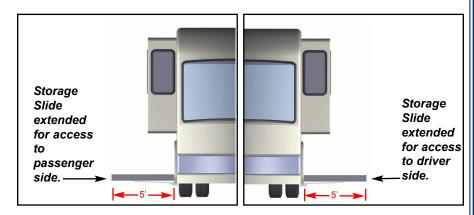
# The HWH® SpaceMaker® Dual-Direction Hydraulic Storage-Slide

### **One** Storage Slide For **Both** Storage Sides

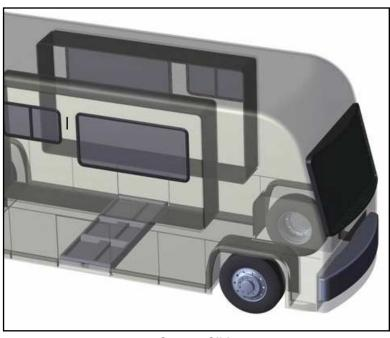
HWH has invented a revolutionary new dual-direction hydraulic powered storage compartment slide-out. No more crawling into tight compartments with our dual-direction feature.



#### **Features and Benefits**

- Dual-direction extension allows you to access every inch of the bay without crawling in. (Can extend an 8' compartment out 5' from either side of the coach.)
- When extended, the storage compartment extends out past slide-out rooms, allowing for easy access.
- Handles heavy-duty loads up to 1,000 pounds (evenly loaded).
- Hydraulic power eliminates back-work.
- Smooth extension and retraction.

Call HWH for more information.



Storage Slide retracted during travel.



Taking you to the next level.

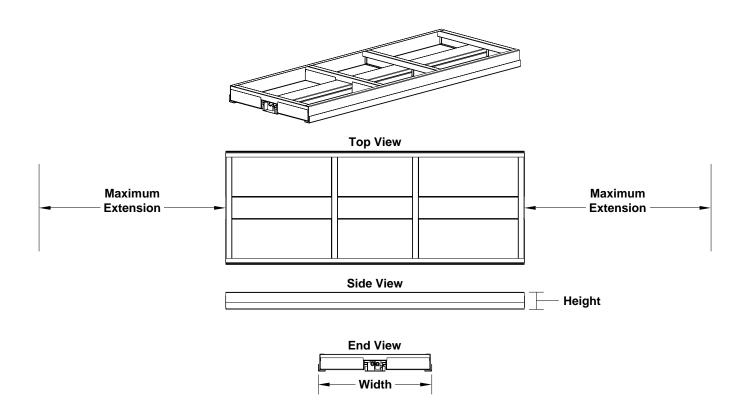
(On I-80, Exit 267 South) 2096 Moscow Road | Moscow, Iowa 52760 **Phone:** (800)321-3494 or (563)724-3396 | Fax: (563)724-3408

Web: www.hwh.com

See Reverse Side For Specifications



## Specifications & Features HWH® Dual Direction Hydraulic Storage Slide



#### Specifications...

WEIGHTS (lbs.)		
Mechanism Assemb	ly	230.00
Gross Weight		230.00
<b>DIMENSIONS</b> (in.)		
Width		36.50
Height		5.53
Length (Retracted)		96.00
Max. Extension (Per Direction)		60.00
LOAD * (lbs.)	1000 (Evenly	y Distributed)
FORCE of CYLINDER	(lbs.)	
Max. Extending		2,100.00
Max. Retracting		2,100.00
PRIMARY APPLICATION		
Storage	-	Above Floor